

Application Note V11

30W AC-DC MEDICAL INTERCHANGEABLE PLUG ADAPTER TR30RAM Series APPLICATION NOTE



Approved By:

Department	Approved By	Checked By	Written By
Research and Development Department	Ovid	Yang/ Shih Hang	Joyce
Design Quality Department	Benny	JoJo	



Application Note V11

<u>Content</u>

1. INTRODUCTION	3
2. ELECTRICAL BLOCK DIAGRAM	3
3. MAIN FEATURES AND FUNCTIONS	4
3.1 Operating Temperature Range	4
3.2 Output Protection	4
4. APPLICATIONS	4
4.1 Test Set-Up	4
4.2 Output Ripple and Noise Measurement	4
5. PACKING INFORMATION	5

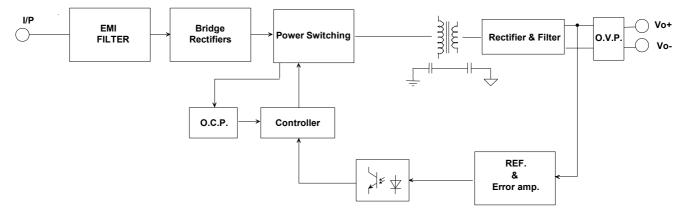


TR30RAM Series Application Note V11

1. Introduction

This application note describes the features and functions of Cincon's TR30RAM series of adapter, switching AC-DC power. These are highly efficient, reliable, compact, high power density, single output AC/DC power. The power is fully protected against short circuit and over-voltage conditions. Cincon's world class automated manufacturing methods, together with an extensive testing and qualification program, ensure that the TR30RAM series power is extremely reliable.

2. Electrical Block Diagram





Application Note V11

1

1

3. Main Features and Functions

3.1 Operating Temperature Range

The highly efficient design of Cincon's TR30RAM series power has resulted in their ability to operate within ambient temperature environments from 0°C to 60°C. Due consideration must be given to the de-rating curves when ascertaining the maximum power that can be drawn from the power. The maximum power which can be drawn is influenced by a number of factors, such as:

- Input voltage range
- Permissible output load (per derating curve)

3.2 Output Protection

All different voltage models have a full continuous shortcircuit protection. The unit will auto recover once the short circuit is removed. To provide protection in a fault condition, the unit is equipped with internal over-current protection. The unit operates normally once the fault condition is removed. The power module will supply up to 110% - 160% of rated current. In the event of an over current converter will go into a hiccup mode protection.

4. Applications

4.1 Test Set-Up

The basic test set-up to measure parameters such as efficiency and load regulation is shown in Figure 1. When testing the Cincon's TR30RAM series under any transient conditions, please ensure that the transient response of the source is sufficient to power the equipment under test. We can calculate the

- Efficiency
- Load regulation and line regulation

The value of efficiency is defined as:

$$\eta = \frac{Vo \times Io}{Pin} \times 100\%$$

Where:

 V_o is output voltage, I_o is output current, Pin is input power The value of load regulation is defined as:

Load reg1. =
$$\frac{V_{FL} - V_{NL}}{V_{NL}} \times 100\%$$

Where:

 V_{FL} is the output voltage at 100% full load V_{NL} is the output voltage at 60% full load

Load reg2. =
$$\frac{V_{FL} - V_{NL}}{V_{NL}} \times 100\%$$

Where:

 V_{FL} is the output voltage at 60% full load V_{NL} is the output voltage at 20% full load

The value of line regulation is defined as:

Line reg. =
$$\frac{V_{HL} - V_{LL}}{V_{LL}} \times 100\%$$

Where:

 V_{HL} is the output voltage of maximum input voltage at 100% full load

 V_{LL} is the output voltage of minimum input voltage at 100% full load

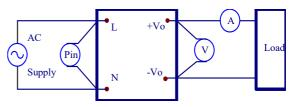


Figure 1. TR30RAM Series Test Setup

4.2 Output Ripple and Noise Measurement

The test set-up for noise and ripple measurements is shown in Figure 2 Measured method:

Add a C1: 10uF electrolytic capacitor and a C2: 0.1uF ceramic capacitor to output at 20 MHz band width.

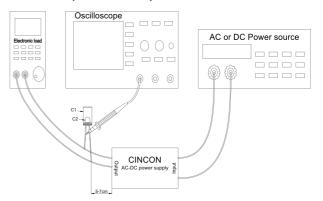


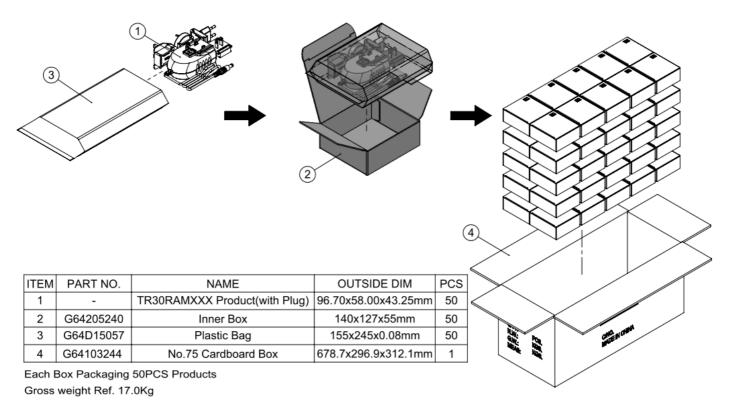
Figure 2. Output Voltage Ripple and Noise Measurement Set-Up



Application Note V11

5. Packing Information

The packing information for TR30RAM series is showing as follows:



TR30RAM 50pcs a box, including the total weight of package material about 17.0Kg

Headquarters:

14F, No.306, Sec.4, Hsin Yi Rd. Taipei, Taiwan Tel: 886-2-27086210 Fax: 886-2-27029852 E-mail: <u>sales@cincon.com.tw</u> Web Site: <u>https://www.cincon.com</u>

CINCON ELECTRONICS CO., LTD. Factory:

No. 8-1, Fu Kung Rd. Fu Hsing Industrial Park Fu Hsing Hsiang, Chang Hua Hsien, Taiwan Tel: 886-4-7690261 Fax: 886-4-7698031

Cincon North America:

1655 Mesa Verde Ave. Ste 180 Ventura, CA 93003 Tel: 805-639-3350 Fax: 805-639-4101 E-mail: <u>info@cincon.com</u>