

TRE36 Series Application Note V13

36W AC-DC I.T.E SWITCHING ADAPTER TRE36 Series APPLICATION NOTE



Approved By:

Department	Approved By	Checked By	Written By
Research and Development Department	Ovid	Yang/Shih Hang	Joyce
Design Quality Department	Benny	JoJo	



Application Note V13

Content

<u> </u>	
1. INTRODUCTION	3
2. ELECTRICAL BLOCK DIAGRAM	3
3. MAIN FEATURES AND FUNCTIONS	4
3.1 Operating Temperature Range	4
3.2 Output Current Protection	4
4. APPLICATIONS	4
4.1 Test Set-Up	4
4.2 Output Ripple and Noise Measurement	4
5. PACKING INFORMATION	5

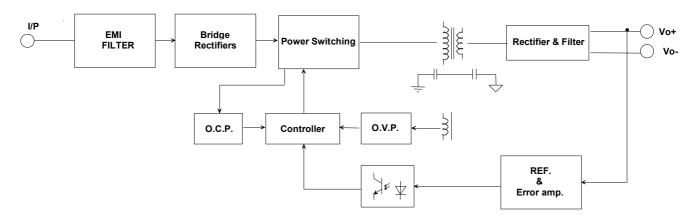


Application Note V13

1. Introduction

This application note describes the features and functions of Cincon's TRE36 series of adapter, switching AC-DC power. These are highly efficient, reliable, compact, high power density, single output AC/DC power. The power is fully protected against short circuit and over-voltage conditions. Cincon's world class automated manufacturing methods, together with an extensive testing and qualification program, ensure that the TRE36 series power is extremely reliable.

2. Electrical Block Diagram





Application Note V13

3. Main Features and Functions

3.1 Operating Temperature Range

The highly efficient design of Cincon's TRE36 series power has resulted in their ability to operate within ambient temperature environments from -30°C to 60°C. Due consideration must be given to the de-rating curves when ascertaining the maximum power that can be drawn from the power. The maximum power which can be drawn is influenced by a number of factors, such as:

- Input voltage range
- Permissible output load (per derating curve)

3.2 Output Current Protection

All different voltage models have a full continuous short-circuit protection. The unit will auto recover once the short circuit is removed. To provide protection in a fault condition, the unit is equipped with internal over-current protection. The unit operates normally once the fault condition is removed. The power module will supply up to 110% - 160% of rated current. In the event of an over current converter will go into a hiccup mode protection.

4. Applications

4.1 Test Set-Up

The basic test set-up to measure parameters such as efficiency and load regulation is shown in Figure 1. When testing the Cincon's TRE36 series under any transient conditions, please ensure that the transient response of the source is sufficient to power the equipment under test. We can calculate the

- Efficiency
- Load regulation and line regulation

The value of efficiency is defined as:

$$\eta = \frac{Vo \times Io}{Pin} \times 100\%$$

Where:

Vo is output voltage, lo is output current, Pin is input power

The value of load regulation is defined as:

Load reg1.=
$$\frac{V_{FL} - V_{NL}}{V_{NL}} \times 100\%$$

Where:

 V_{FL} is the output voltage at 100% full load V_{NL} is the output voltage at 60% full load

$$Load\ reg2. = \frac{V_{FL} - V_{NL}}{V_{NL}} \times 100\%$$

Where:

 V_{FL} is the output voltage at 60% full load V_{NL} is the output voltage at 20% full load

The value of line regulation is defined as:

Line reg. =
$$\frac{V_{HL} - V_{LL}}{V_{LL}} \times 100\%$$

Where:

 V_{HL} is the output voltage of maximum input voltage at 100% full load

 V_{LL} is the output voltage of minimum input voltage at 100% full load

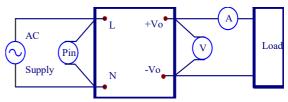


Figure 1. TRE36 Series Test Setup

4.2 Output Ripple and Noise Measurement

The test set-up for noise and ripple measurements is shown in Figure 2 Measured method:

Add a C1: 10uF electrolytic capacitor and a C2: 0.1uF ceramic capacitor to output at 20 MHz band width.

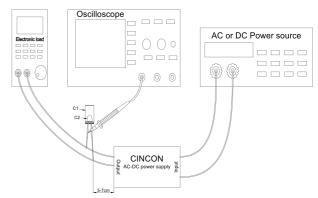


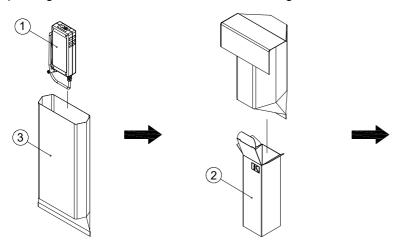
Figure 2. Output Voltage Ripple and Noise Measurement Set-Up



Application Note V13

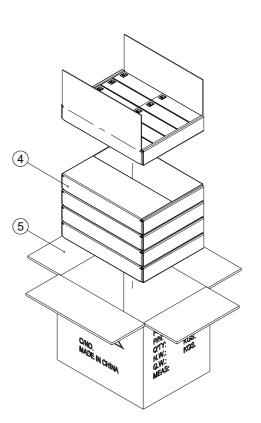
5. Packing Information

The packing information for TRE36 series is showing as follows:



ITEM	PART NO.	NAME	OUTSIDE DIM	PCS
1	-	TRE36XXX Product	100x45x22.5mm	50
2	G64316031	Inner Box	50x50x165mm	50
3	G64D15057	Plastic Bag	245x155x0.08mm	50
4	G64201223	No.23 Inner Cardboard Box	351.5x266.6x54.5mm	5
5	G64102123	No. 23 Cardboard Box	369.7x284.8x306mm	1





Headquarters:

14F, No.306, Sec.4, Hsin Yi Rd. Taipei, Taiwan

Tel: 886-2-27086210 Fax: 886-2-27029852

E-mail: sales@cincon.com.tw Web Site: https://www.cincon.com

CINCON ELECTRONICS CO., LTD.

Factory:

No. 8-1, Fu Kung Rd. Fu Hsing Industrial Park Fu Hsing Hsiang, Chang Hua Hsien, Taiwan Tel: 886-4-7690261

Fax: 886-4-7698031

Cincon North America:

1655 Mesa Verde Ave. Ste 180 Ventura, CA 93003

Tel: 805-639-3350 Fax: 805-639-4101 E-mail: info@cincon.com